SET KARTELL BY LAUFEN

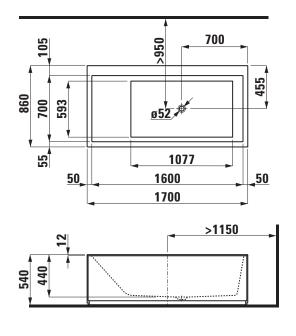
Bathtub freestanding version, tap bank at long side, back rest left 22333.2

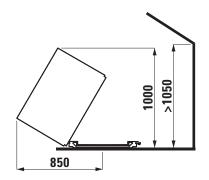


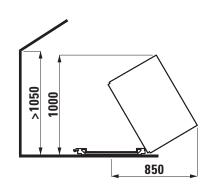
TECHNICAL DAT	TA
Order no.	22333.2
Certified to	EN 14516, EN 12764, EN 60825-1
Dimensions	1700 x 860 mm
Hight	530 mm + 10 mm space for air circulation
Depth	440 mm
Use capacity	250 litre (total: 320 litre)
Specification	Freestanding bathtub made of Sentec
	solid surface material, with not removable
	panels
	With overflow slot at long side and tap bank
	at opposite side
	With pre-installed lifting system to move the
	bathtub aside in case of maintenance, with
	floor fixation
	With pre-installed overflow and siphon with
	click-clack function
	With waste cover made of Sentec solid
	surface
	Charge 616 - without whirl system, with sensor
	control for illuminated overflow slot

Special specification	Bathtub with whirl system, with sensor control:
	Charge 627 - Whirlpool with air massage,
	illuminated overflow slot and mist
Weight	Charge 616 - 132,0 kg
	Charge 627 – 138,0 kg
Accessories excl.	Gel Pillow, self adhesive, order no. 29468.0
Mounting acc. incl.	pre-installed overflow and siphon with
	click-clack function
	Flex-pipe 1m, order no. 29443.9
Colours	000 – White

TECHNICAL DRAWINGS / S 1 : 40







LAUFEN